









For any requirement a proper solution

Since more than 40 years cab develops and manufactures solutions and a large amount of accessories for product marking. The product range includes label printers, print & apply systems, label dispensers and marking laser systems. In addition, cab provides ribbons and labels for the perfect imprint.

PRODUCTS NEED LABELING

In the automotive sector, labeling ensures traceability of components to the smallest screw. In logistics, it guarantees scheduled delivery. On electrical devices, typeplates refer to performance data and use. Pharmacy sees labeling prevent from errors relevant to health, in chemistry it points out to risks associated with the handling of a product - multi-colored and without any barrier as regards language. On food, labeling informs about ingredients and on textiles about its best possible care.

FOR THE CUSTOMER'S BENEFIT

When it comes to using the devices, cab customers expect both a long service life and 100 per cent availability. All the printing and labeling processes have to be precise and reliable. Intuitive operability is a further criterion especially with alternating staff. On this basis, cab continuously develops ideas and assigns new technologies to real applications.





88 per cent of all the customers steadily rely on cab solutions - many of them for 20 years or more.

Long before Advanced Manufacturing and the Internet of Things became evident, cab devices did far more than just printing on a label. The products' architecture has always been designed according to easy operation, integration in automated production lines as well as reliability. The interfaces and protocols of cab's current printer generation enable bi-directional interaction with master networks, production planning or PLC.

Shaping innovation together

MADE IN GERMANY

As an owner-operated family company cab offers customer focus and economic continuity.

Foresight, ideas, added by curiosity and joy in its own products and their further development have always been driving forces in the company.

Local subsidiaries in Germany, France, USA, Mexico, South Africa and Asia form the basis to meet the individual markets in the best possible way.

COMPANY FACTS AND FIGURES

- founded 1975
- nine sites in seven countries
- 90 million Euros group turnover in fiscal year 2019
- Industry leader in automated and high-precision labeling
- Europe's major manufacturer of label printing systems





For further information see www.cab.de/en



KLAUS BARDUTZKYManaging Director and company founder

ALEXANDER BARDUTZKY2nd generation Managing Director



Get an overview!

Print modules







Design and technical specifications correspond to the date of the printing. Subject to change. The data provided in the catalog do not represent any warranty or guarantee. For current data see website www.cab.de/en

■ Standard

Label printers MACH1, MACH2





MACH1 with control buttons and LED signal

MACH2 with colored LCD display and navigator pad

4" desktop printers in proven technology

With the MACH1 and MACH2 cab completes its printer range in the lower price segment.

The devices ideally fit with small to medium duty applications in thermal transfer and direct thermal printing.

MACH1 is provided with control buttons and a LED signal, while MACH2 has a colored LCD display and a navigator pad.

Label printer			MA	MACH1 MACH2			
Print head	Printing method		Thermal transfer, thermal direct				
	Printable resolution	dpi	203	300	203	300	
	Print speed	up to mm/s	127	102	177	127	
	Print width	up to mm	108	105.7	108	105.7	
Labels	Roll outside diameter	up to mm		12	27		
	Width	mm		25 - 112			
	Height	mm	4 - 1,727	4 - 762	4 - 1,727	4 - 762	
Ribbon	Ink side	outside or inside					
	Variable length	up to m	300				
Printer sizes	Width x Height x Depth	mm	210 x 186 x 280				
and weights	Weight	kg	2	2.7 3			
Electronics	Data memory	MB		1	.6		
	Main memory SDRAM	MB		8	3		
Interfaces	RS232-C						
	USB for PC						
	Ethernet						
	USB host			-			

The device can be opened up widely to insert the ribbon and the label roll.



Label printers EOS2, EOS5





EOS2 for label rolls up to diameter 152 mm

EOS5 for label rolls up to diameter 203 mm

Compact printers providing many features of large industrial printers

The EOS combine all the functions of a solid label printer with highest ease of operation.

EOS2 is the compact one requiring little space, EOS5 processes label rolls up to diameter 203 mm.

					■ Standard	☐ Option	
Label printer			EOS2 EOS5				
Print head	Printing method		Thermal transfer, thermal direct				
	Printable resolution	dpi	203	300	203	300	
	Print speed	up to mm/s		1!	50		
	Print width	up to mm	108	105.7	108	105.7	
Labels	Roll, reel Fanfold]	
	Roll diameter / core di	ameter mm	up to 152 / 38,1 - 76		up to 203 ,	/ 38,1 - 76	
	Width	mm	single lane 10 - 116, multi lane 5 - 116				
	Height without label backfee	from mm	5				
Ribbon	Ink side			outside	or inside		
	Variable length	up to m		36	50		
Printer sizes	Width x Height x Depth	n mm	253 x 19	91 x 322	264 x 24	7 x 412	
and weights	Weight	kg	4	4	5		
Electronics	Processor clock rate	MHz		80	00		
	Data memory	MB		5	0		
	Main memory RAM	MB		2.	56		
Interfaces	RS232-C						
	USB for PC						
	Ethernet						
	Periphery						
	USB host						

The EOS mobile can be supplied for example with the battery pack provided by cab - wherever labels are needed but no socket for power connection is available.





■ Standard

Label printer MACH 4S



Label printer

MACH 4S to insert consumables from the front.

Industrial printers to insert consumables from the front

The MACH 4S provide all features of an industrial printer with a wide application range. Labels and ribbons are easy to insert from the front.

The large, colored touchdisplay with self-explanatory symbols offers best operability. The centered material guide eliminates any need of adjustments.

			MACH 4S	
Printing method		Thermal t	ransfer, ther	mal direct
B :	1 .	202	200	600

Print head	Printing method	Thermal transfer, theri			mal direct		
	Printable resolution	dpi	203	300	600		
	Print speed	up to mm/s	250	300	150		
	Printable resolution dpi 203 300 Print speed up to mm/s 250 300 Print width up to mm 104 108.4 Roll, reel, fanfold Roll diameter / core diameter mm up to 205 / 38,1 - 76 Width mm 5 - 116 Height without label backfeed from mm Height peel-off, single cut 12 Ink side outside or inside Variable length up to m 360 Width x Height x Depth mm 240 x 317 x 435 Height when cover is open mm 596 Weight kg 6 Processor clock rate MHz 800 Data memory MB 50 Main memory RAM MB 256 RS232-C USB for PC Ethernet Periphery	105.7					
Labels	Roll, reel, fanfold						
	Roll diameter / core diameter	up	to 205 / 38,1 -	76			
	Width	mm		5 - 116			
	Print speed up to mm/s 250 300 1 Print width up to mm 104 108.4 10 Roll, reel, fanfold Roll diameter / core diameter mm up to 205 / 38,1 - 76 Width mm 5 - 116 Height without label backfeed from mm 5 12 Ink side outside or inside Variable length up to m 360 Zes Width x Height x Depth mm 240 x 317 x 435 hts Height when cover is open mm 596 Weight kg 6 cs Processor clock rate MHz 800 Data memory MB 50 Main memory RAM MB 256 s RS232-C Image: RS232-C Image: RS232-C USB for PC Image: RS232-C Image: RS232-C Image: RS232-C USB for PC Image: RS232-C Image: RS232-C Image: RS232-C						
Ribbon	Ink side		outside or inside				
Ribbon Printer sizes and weights	Variable length	up to m	up to m 360				
Printer sizes	Width x Height x Depth	mm	2	240 x 317 x 435	5		
and weights	Height when cover is open	mm		596			
Ribbon Printer sizes and weights Electronics	Weight	kg	6				
Electronics	Processor clock rate	MHz		800			
	Data memory	MB	50				
	Main memory RAM	MB		256			
Interfaces	RS232-C						
	USB for PC						
	Ethernet						
	Periphery						
	USB host						







Label printers SQUIX 2, SQUIX 4, SQUIX 6





SQUIX label printers with left-aligned material guide

Flexible printers for industrial applications

Whether operated stand-alone, linked to a PC or in a network – the rugged printers are always up to the mark. A large number of peripherals and software enable customer-specific solutions.

Basic devices providing a tear-off plate: They print on labels or on continuous materials wound on rolls or fanfold. Materials are torn off on a jagged plate. Cutting is an option, so is external rewinding.

Peel-off devices providing a rewinder internally: Peeling off labels is a feature added to a basic version. Labels are separated from the liner after printing to be removed by hand or by an applicator.

Label printer	r		SQL	IIX 2	SQUIX 4			SQUIX 6	
Print head	Thermal transfer			•					
	Thermal direct			-			-		
	Printable resolution	dpi	300	600	203	300	600	203	300
	Print speed	up to mm/s	250	250 150		300	150	2	50
	Print width	up to mm	56	5.9	104	108.4	105.7	168	162.6
Labels	Roll, fanfold								
	Roll diameter / core di	ameter mm	up to 205 / 38,1 - 76						
	Width	mm	4 - 63		20 - 116		46 - 176		
	Height	from mm	4			4			6
	without label backfeed	d							
Ribbon	Ink side				outs	ide or ins	ide		
	Variable length	up to m				450			
Printer sizes	Width x Height x Depth	n mm	200 x 28	38 x 460	25	2 x 288 x 4	460	312 x 2	88 x 460
and weights	Weight	kg	Ç	9		10]	L4
Electronics	Processor clock rate	MHz				800			
	Data memory	MB				50			
	Main memory RAM	MB				256			
Interfaces	RS232-C, USB for PC, E Periphery, USB host, V					•			
	Digital I/O interface				Peel-	off versio	n ■ ,		
		basic version □							









Labels can either be cut or perforated. Various peel-off adapters enable either automatic or manual dispensing. The labels can also be rewound for further processing.

For operation in production lines various applicators are provided that allow semi-automatic printing and applying.

Reliability

Due to comprehensive peripheral equipment the printers fully tackle any task, allowing to demonstrate their reliability in continuous operation in any working environment.



Tester for linear and 2D barcodes



Cutter and cutter tray



Internal rewinder



External rewinder

Applicators to be integrated in production lines



Demand module for packaging in motion

Label printers SQUIX 4 M, SQUIX 4 MT





SQUIX label printers with centered material guide

M series - precise and versatile

to print on all materials wound on rolls or reels or fanfold, in particular very small labels or slim continuous materials such as pressed shrink tubes.

MT series to print textile applications

In applications requiring high heat energies, a ribbon may stick with the textile tape after printing. A draw roller reliably separates the ribbon from the material.

Valid for both printer series:

Plungers remain fixed with all widths of material. There is no need of adjustment on the print head. Adapted print rollers are provided for slim materials

						■ Standa	ard 🗆 Option
Label printer			:	SQUIX 4 N	1	SQUIX	4 MT
Print head	Thermal transfer						
	Thermal direct				-		-
	Printable resolution	dpi	203	300	600	300	600
	Print speed	up to mm/s	250	300	150	300	150
	Print width	up to mm	104	108.4	105.7	108.4	105.7
Labels	Roll, reel, fanfold						
	Roll diameter / core dia	meter mm	up to 205 /			/ 38.1 - 76	
	Width	mm	4 - 110			4 - 110	
	Height	from mm	3			4	
	without label backfeed						
	Ink side		outside o			or inside	
	Variable length	up to m		450		450	
Printer sizes	Width x Height x Depth	mm	25	52 x 288 x 4	160	252 x 288 x 460	
and weights	Weight	kg		10		10)
Electronics	Processor clock rate	MHz		800		80	0
	Data memory	MB		50		50)
	Main memory RAM	MB		256		25	6
Interfaces	RS232-C, USB for PC, E Periphery, USB host, W						l
	Digital I/O interface		Peel-off device ■ , basic device □		Basic device □		







Label printer **A8+**



A8+ for pallet and barrel labeling

8" printers for wide label applications

Examples: pallet and barrel labels

			■ Standard □ Option		
Label printer			A8+		
Print head	Thermal transfer				
	Thermal direct				
	Printable resolution	dpi	300		
	Print speed	up to mm/s	150		
	Print width	up to mm	216		
Labels	Roll outside diameter	up to mm	205		
	Width	mm	46 - 220		
Dibbon	Height without label backfeed	from mm	10		
Ribbon	Ink side		outside or inside		
	Variable length	up to m	360		
Printer sizes	Width x Height x Depth	mm	352 x 274 x 446		
and weight	Weight	kg	15		
Electronics	Processor clock rate	MHz	266		
	Data memory	MB	8		
	Main memory RAM	MB	64		
Interfaces	Centronics				
	RS232-C				
	USB for PC				
	Ethernet				
	RS422 / RS485				
	Periphery				
	USB host				
	WLAN				
	Digital I/O		-		



Label printer **XD4T**



XD4T for double-sided printing also on textile materials

Textile printer XD4T

The XD4T prints on both sides of a textile tape, cardboard labels, pressed tubes, continuous or ready-for-use, as well as on continuous plastic, paper or cardboard materials:

- No print head adjustment for different material widths
- Print rollers for narrow and slim materials

			■ Standard
Label printer			XD4T
Print head	Printing method		Thermal transfer
	Printable resolution	dpi	300
	Print speed	up to mm/s	125
	Print width	up to mm	105,6
Labels	Roll outside diameter	up to mm	300
	Width	mm	10 - 110
	Height without label backfeed	from mm	20
Ribbon	Ink side		outside or inside
	Variable length	up to m	360
Printer sizes	Width x Height x Depth	mm	248 x 395 x 554
and weight	Weight	kg	21
Electronics	Processor clock rate	MHz	266
	Data memory	MB	8
	Main memory RAM	MB	64
Interfaces	RS232-C		
	USB for PC		
	Ethernet		
	Periphery		
	USB host		
	WLAN		
	Digital I/O interface		-





Label printers XC4, XC6



XC4, XC6 for two-color printing up to printh width 162.6 mm

Printing two colors in one operation

In order to simultaneously print with two colors in one label, the XC have two thermal transfer units arranged in-line:

- Meets the conditions for the Classification and Labeling Inventory according to GHS
- For large label rolls to diameter 300 mm
- Provides ribbon saving function at one print head

				■ Standard □ Option	
Label printer			XC4	XC6	
Print head	Printing method		Thermal transfer		
	Printable resolution	dpi	30	0	
	Print speed	up to mm/s	12	5	
	Print width	up to mm	105.6	162.6	
Labels	Roll outside diameter	up to mm	30	0	
	Width	mm	20 - 116	46 - 176	
	Height	mm	20 - 2,000	20 - 1,500	
Ribbon	Ink side		outside o	or inside	
	Variable length	Variable length up to m		0	
Printer sizes	Width x Height x Depth	mm	248 x 395 x 554	358 x 395 x 554	
and weights	Weight	kg	22	24	
Electronics	Processor clock rate	MHz	26	6	
	Data memory	MB	8		
	Main memory RAM	MB	6-	4	
Interfaces	USB for PC				
	Ethernet				
	Periphery				
	USB host				
	WLAN]	







Carta N

we identify more

Consistent know-how, high level vertical integration

All mechanical and plastic components used in cab devices and systems are manufactured in-house at the Sömmerda site. Facilities, machinery and equipment are always using the latest technology.

Substantial equipment provides the preconditions to economically manufacture even complex marking systems that set demanding requirements on production processes. The competencies for the whole process chain of electronics, mechanics and software are provided within cab.





For further information see https://we-identify-more.com/en









Tube labeling system **AXON 2**



AXON 2 is for printing 2D codes or linear barcodes on self-adhesive labels and applying the labels on tubes.

Labeling tubes reliably in real time

AXON 2 suits for labeling tubes individually as a manual workstation or integrated in sample processing systems.

Tubes of diameters 10 to 17 mm can be processed, capped or uncapped. Printing and labeling take less than two seconds.

After the tubes have been labeled, they can be removed one by one or be ejected to a tray.

			■ Standard	☐ Option	
Tube labeling sys	stem		AXON 2		
Print head	Thermal transfer	Thermal transfer			
	Thermal direct	Thermal direct			
	Printable resolution	dpi	300	600	
	Print speed	up to mm/s	150		
	Print width	up to mm	108.4	105.7	
Labels	Roll outside diameter	up to mm	205		
	Width	mm	10 - 5	6	
	Height	eight from mm			
Ribbon	Ink side		outside or	inside	
	Variable length	up to m	450		
Printer sizes	Width x Height x Depth	mm	252 x 288	x 520	
and weights	Weight	approx. kg	12		
Electronics	Processor clock rate	MHz	800		
	Data memory	MB	50		
	Main memory RAM	MB	256		
Interfaces	RS232-C				
	USB for PC				
	Ethernet				
	USB host		_		
	Digital I/O interface				



Print and apply systems **HERMES Q, Hermes C**



HERMES Q

HERMES Q has been designed for automatic printing and applying in production lines.



Label transfer to the left



Label transfer to the right

Hermes C


Hermes C is for printing and applying with two colors in one operation. It has been developed and optimized especially for applications compliant to the Classification Inventory according to GHS.



For further information see www.cab.de/en/print-apply

										■ Standard □ Option
Print and app	ly system		HERMES Q2 HERMES Q4		24	HERM	S Q6.3	Hermes C 6L		
Print head	Thermal transfer		ı							
	Thermal direct		-	-			-			-
	Printable resolution	dpi	300	600	203	300	600	203	300	300
	Print speed	up to mm/s	300	150	3	00	150	2.	50	125
	Print width	up to mm	59.6	54.1	104	108.4	105.7	168		162.6
Labels	Roll outside diameter	up to mm					205/305			
	Width	mm	4 - 58 10 - 114			46 -	174	46 - 176		
	Height	from mm	3 4			(6	20 - 356		
Ribbon	Ink side		outside or inside							
	Variable length up to m					600				450
Device sizes	Width x Height x Depth ¹⁾	mm	207 x 43	30 x 500	26	260 x 430 x 500		320 x 430 x 500		320 x 550 x 630
and weights	Weight	kg	15	/ 16		16 / 17		2	.0	30
Electronics	Processor clock rate	MHz	800				266			
	Data memory	MB				50				8
	Main memory RAM	MB				256				64
Interfaces	RS232-C									
	USB for PC									
	Ethernet / 2-Port Ethernet Sv	vitch				\blacksquare / \blacksquare				I / -
	USB master									
	Digital I/O interface									
	Periphery									
	Warning light									
	E-stop					-				
	ON/OFF valve of compressed a	air regulation unit				-				

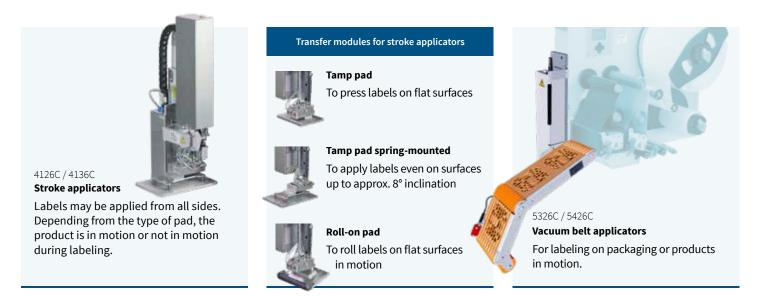
Applicators for product marking with HERMES Q



Applicators for package marking with HERMES Q



Applicators for Hermes C



Labeling head IXOR



IXOR is the smallest servo-driven labeling head in its performance class.

Application of pre-printed labels on products or packaging

In the matter of mechanics, the IXOR can be ideally integrated in fully automatic labeling machines with the help of a modular construction kit. It can also be assembled to the conveyor belt of a production line by means of accessorial stands.

The device has the control unit integrated, a separate control cabinet is not required.

					■ Standard	d □ Option
Labeling head				IXO	OR	
	Construction width	mm	124	186	248	310
Performance data	Label web speed	up to m/min up to ipm		0 / 200 - depe 0 / 4,000 / 8,00		
Labels	Roll outside diameter	up to mm	,	310 / 410 mm (12" / 16")	١	410 mm (16")
	Width	up to mm	120	182	244	306
	Length	mm		5 - 6	,000	
Device sizes and weights	Width x Height with supply roll 310 m	mm m	600 x 600			-
	Width x Height with supply roll 410 m	mm m	680 x 700			925 x 825
	Depth	mm	266	328	390	452
	Weight	kg	14	14.5	15	32
Interfaces	Analog					
	Periphery					
	LAN					
	WLAN					
	Digital I/O interface					
	End of label web sensor					
	Start and stop sensor					
	Product speed synchr	onization				
	Serial					

Customized configuration

Examples of construction

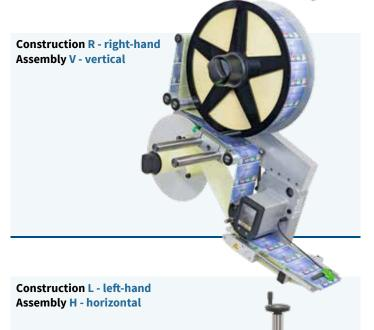




Pictured: Labeling head 124 L Unwinder D310 V 124 L Outside diameter D: 310 mm



Pictured: Labeling head 124 R Unwinder D410 V 124 R Outside diameter D: 410 mm



Pictured: Labeling head 124 R Unwinder D410 V 124 R motor-driven Outside diameter D: 410 mm

Pictured: Labeling head 186 L Unwinder D410 H 186 L Outside diameter D: 410 mm



Print modules PX Q4, PX Q6



PX Q4, industrial device for accurate imprint

PX Q6 for Odette and UCC labels

Printing and labeling fully automatically in industrial applications

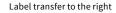
Full functionality, high reliability, comfortable operation and low downtime related to maintenance - the PX Q can be integrated in any orientation of assembly to solve even complex marking tasks.

Screwing is compatible to the devices of competitors.

Print module				PX Q4		PX	Q6
Print head	Printing method		Thermal transfer,				
			thermal direct				
	Printable resolution	dpi	203	300	600	203	300
	Print speed	up to mm/s 300 300 150		2.	250		
	Print width	up to mm	104	108.4	105.7	168	162.6
Labels	Width	mm	n 10 - 116 50 - 1			176	
	Height without backfe	Height without backfeed from mm		6		12	
Ribbon	Ink side		outside or inside				
	Variable length	up to m	n 600				
Electronics	Processor clock rate	MHz	lz 800				
	Data memory	MB	1B 50				
	Main memory RAM	MB	256				
Interfaces	RS232-C						
	USB for PC						
	Ethernet / 2-Port Ethernet Switch						
	USB host						
	Digital I/O interface						



Label transfer to the left





■ Standard □ Option

Label dispensers **HS, VS**



HS60+ for horizontal dispensing

VS120 for vertical dispensing

VS180+ for wide labels up to 180 mm

Dispensing labels - automatical or on request

With the HS and VS all label sizes can be easily dispensed. Labels may be punched or cut without space in between. Any outside shape, square or round, can be processed. Even transparent material can be dispensed:

- With horizontal dispensers (HS) the labels are peeled off in upward direction from their bottom edge and stuck to the product.
- With vertical dispensers (VS) the labels are peeled off in forward direction from their upper edge and stuck to the product via the shortest path.

[&]quot;+" models have an operation panel added.

					■ Standard
Label dispenser		HS	VS	HS+, VS+	
	Materials		on ro	per, textile, plast ll, punched or di porello as an opt	e cut,
	Feed rate	up to mm/s	20	00	100 / 200
Rewinder	Carrier material outside diameter	up to mm		155	
Label sensor	Scanning		Label front edge		
	Distance to locating ed	ge mm		5 - 55	
	Height pre-dispense	mm		4 - 18	
Connectors	Peel-off on request via external signal		-		
	Power socket for non-heating appara	tus	Power supply		
	Power switch			ON, OFF	
Device specific			HS60, VS60	HS120, VS120	HS180 ⁺ , VS180 ⁺
Labels	Roll outside diameter	up to mm	200		
	Width ¹⁾	mm	8 - 65	20 - 120	80 - 180
	Height one wide	mm	5 - 300	8 - 600	20 - 600
	Height multi wide	mm	5 - 110	8 - 110	20 - 110
Device sizes	Width x Height x Depth	mm	180 x 250 x 360	230 x 250 x 360	300 x 250 x 360
and weights	Weight	kg	3.3	3.6	4

1) carrier material included



Marking laser **XENO 4**



XENO 4 / 20 with a scan head

Durable marking of metal and plastics

It is possible to mark stagnant products of metal or plastics in Medtech, aerospace, electronics and the automotive industries.

XENO 4 are diode-pumped and air-cooled. They have high beam quality and high pulse peak powers.

XENO 4 consist of two units: a control unit with an integral beam source, added by a scan head

The beam sources provide 20, 30 or 50 Watt maximum output power.

■ Standard

Marking laser		XENO 4 / 20	XENO 4 / 30	XENO 4 / 50				
Beam source	cw output power	up to W	20	30	50			
	Pulse energy	mJ	1					
	Wave length	nm	1,064					
	Beam quality M ²			<1.8				
	Pulse width	ns	<120					
	Pulse repetition frequ	ency kHz	20 - 60	30 - 60	50 - 100			
	Connecting cable	m	2.5					
Scan head	Assembly			norizontal / vertica	l			
	Marking speed	mm/s		~5,000				
Pilot laser	Wave length	nm		650				
	cw output power	mW	<1					
Electronics	Processor clock rate	MHz	600					
	Data memory	MB	512					
	Main memory RAM	MB	256					
Laser safety class	Beam source		Class 4					
EN60825-1	Pilot laser			Class 2				
Interfaces	RS232-C							
	Ethernet							
	Digital I/O interface							
	Remote							
	E-stop							
				Rack 4RU 19"				
Device sizes and weights	Control unit	mm		420 x 178 x 420				
	Width x Height x Depth							
	Control unit weight	kg	16					
	Scan head Width x Height x Depth	mm n	99 x 135 x 205					
	Scan head weight	kg	g 3					





Periphery samples for XENO 4 marking lasers



Laser safety housing LSG+100E

The LSG+100E offers an industrial solution for marking component series with a marking laser XENO 4. The rugged metal design besides a large work area provides enough space to integrate both the beam source and an industrial PC in a 19" assembly frame.

The operation door opens and closes electrically.

Laser label marker LM+

The LM+ allows to precisely mark labels of different sizes directly from the roll and cut them without the need of additional tools.

After the marking, the labels made of laser markable foil can either be separated with a cutter or rewound with an external rewinder.

				■ Standard	
Laser safety hous	ing		LSG+100E 230 V	LSG+100E 120 V	
	Work area Width x Height x Depth	mm	980 x 46	60 x 980	
	0 1	up to mm/s	6	*	
	Positional accuracy	mm	0.0	02	
Device sizes	Width x Height x Depth	mm	1,000 x 2,2	280 x 1,120	
and weight	Weight	kg	39	95	
Interfaces	Digital I/O interface XEN	10 4			
	Remote XENO 4				
	E-stop XENO 4				
	Step motor Z axis, X axis, rotary axis				
	Extraction and filter dev	Extraction and filter device			
Laser label marke	er		LM+160.1	LM+254.1	
	Work area Width x Height x Depth	mm	160 x 5	5 x 190	
	Transport speed	mm/s	200		
	Positional accuracy	mm	0.2		
Labels	Roll outside diameter	up to mm	300		
	Width	mm	25 - 120		
	Height	up to mm	180		
Device sizes	Width x Height x Depth	mm	440 x 52	20 x 802	
and weight	Weight	kg	2	2	
Interfaces	RS232-C XENO 4 CON5				
	E-stop XENO 4				
	E-stop external				
	Cutter				









Traceable sterilization

Medical size allocation

Aluminum rating plates

Laser marking system **XENO 1**



XENO 1 laser marking system "out of the box"

Compact desktop system, demanding little footprint

XENO 1 completes the range of cab laser marking systems in the lower price segment. Processing the system complies with high industrial standards.

The automatic operation door opens or closes within seconds.

Material can be inserted manually or by a handling system from three sides.

Interior LED lighting allows observation of the workpiece when the operation door is closed.

Laser marking system			XENO 1		
Beam source	cw output power	up to W	20	30	
	Pulse energy	mJ	1		
	Wave length	nm	1,064		
	Beam quality M ²		< 1.8		
	Pulse width	ns	< 120		
	Pulse repetition frequer	ncy kHz	20 - 60	30 - 60	
Pilot laser / Wave length nm		6	650		
focus finder	cw output power	mW	< 0.4		
Z axis	Work area	height mm	100 / 200		
	Traversing speed	mm/s	20		
	Positional accuracy	mm	±0.1		
Laser safety class EN60825-1			Cla	ess 1	
Interfaces	Work area		Rotary axis Digital I/O		
	Back of device		Ethernet TCP/IP 24 V for digital I/O interface Extraction and filter device External start External E-stop		
Device sizes	Width x Height x Depth	mm	580 x 660 x 700		
and weight	Weight	approx. kg	65		



Software for cab devices





Designing, printing, administrating with cablabel S3

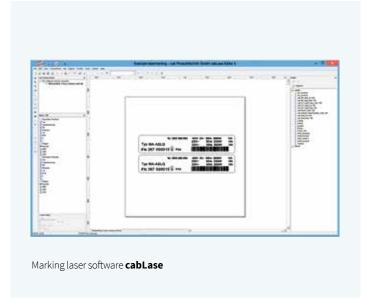
The cablabel S3 software opens up the full potential of cab devices. First of all, the label must be designed.

Only when it comes to printing it has to be decided whether the label shall be processed on a label printer, a print and apply or marking laser system.

cablabel S3 is of a modular design which makes it adaptable to requirements step by step. To support functions like native JScript programming, elements such as the JScript Viewer are embedded as plug-ins. The designer user interface and the JScript code are synchronized in real time. Special functions like the Database connector or barcode testers can be integrated.









Designing, controlling, monitoring with cabLase

cab marking lasers have installed cabLase Editor 5. It offers the key features

- graphic design of layouts,
- control of marking,
- monitoring the marking process.

Further software features are

- · support of marking without a PC,
- remote control,
- remote API interface for integration in manufacturing processes,
- integrability in MES and ERP platforms.







Precise printing with cab labels



Standard materials are offered from stock, special labels can be manufactured user-specific from more than 400 materials.

Good reasons to choose cab labels

Label surfaces are optimized for high resolution in thermal transfer printing. The diameters of rolls and cores as well as windings correspond with cab printers. cab cooperates with a partner certified according to IATF 16949. Sampling is offered corresponding to PPAP methods. Three samples of stock materials:



Paper white - slightly glossy

Applications are address labeling as well as the marking of product and goods in general in industry, logistics, trading or services.

This material offers high whiteness combined with a permanent adhesive.



Polyester white - matt

Applications are with customized stock materials resp. storage locations, goods on consignment, outdoor and production areas as well as potential hazards.

This material is highly resistant to tearing, oils and extreme temperatures, repelling dirt and water.



Polyester silver - matt

Applications are with printers having a high printable resolution: e. g. product type-plates or indicating labels when labeling devices indoor and outdoor

This material convinces with a strong adhesive power on smooth surfaces and high resistance to extreme temperatures.





High-quality printing with cab ribbons



cab ribbons have a special back coating to avoid static electrification and better dissipate residual heat.

Good reasons to choose cab ribbons

Whether narrow or wide labels have to be applied, if it is for product or typeplate marking - cab provides more than 20 types of ribbons for any demand. Tailored specifically for cab printers, these ribbons offer a consistent high quality.

Wax ribbons

Fitting with fast and economical printing on vellum or coated paper, wax ribbons produce high-contrast, sharp and clear imprints with a high density. Recommended if wipe resistance is not a top priority.

Resin/wax ribbons

Resin/wax ribbons provide a higher abrasion and sratch resistance than pure wax ribbons while offering the same density. Recommended for a bunch of applications with chromated or coated papers as well as plastics.

Resin ribbons

Resin ribbons are highly resistant to scratching, extreme temperatures and dissolvers. They are therefore primarily used with plastic materials, even with coated surfaces. Ribbons withstanding washing and ironing are also available.

Colored ribbons on request

Colored cab ribbons in pure wax, resin/wax or pure resin qualities exhibit the same characteristics as the black ribbons. Golden or silver wax ribbons are specifically recommended for high-quality decorative labels.





At home in any industry


A quarter of a million cab devices and systems are in continuous operation all over the world. They are in use in the automotive, chemical, pharmaceutical and textile industries, in electronics and medtech, transport and logistics as well as in retail and wholesale trading and the services sector.

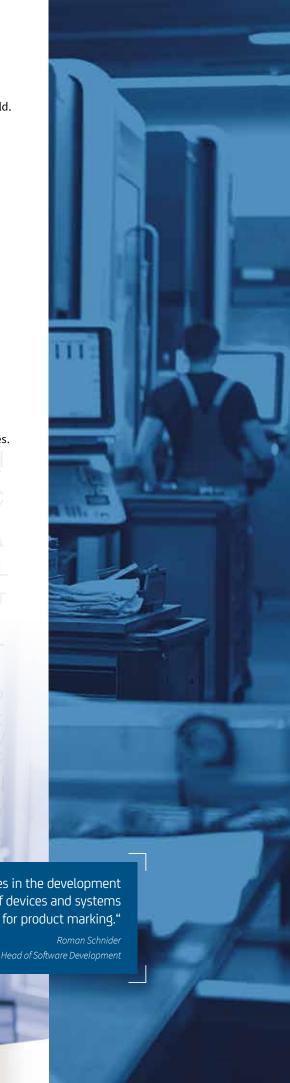


Applications

Informational labels, warning labels, inventory, product labels, logging, labels for certification or testing, patient admission, pricing, storage location marking, shelf marking, address labels, shipping labels, incoming goods, tickets, typeplate marking, warranty labels, cable marking, tube marking, barrel labels, encoding, container labels, spare parts marking resp. identification

Customers





Services and training

Services

Well-trained cab service engineers worldwide support in the maintenance and repair of the devices.

Send your printer to a cab service center or a service partner selected by us. Your device will be checked and repaired within few workdays. If requested, a loan device will be offered.

You prefer maintenance and repair on-site in your company? Then make an appointment with our Services Department:

Phone +49 721 6626 300, Email: service.de@cab.de

Training

Enhance your know-how on cab devices with regard to an effective use, service and repair.

In Karlsruhe we offer trainings on the handling of the devices, label design, software, printer drivers, programming, database access as well as on how to integrate in networks or superior ERP systems. We gladly send you detailed information on all our current training offers on request.

Individually we offer trainings according to your specific demands – in Karlsruhe or on-site in your company.



USA Taiwan China Germany cab Produkttechnik GmbH & Co KG cab Technology Co., Ltd. cab Technology, Inc. cab (Shanghai) Trading Co., Ltd. Chelmsford, MA Guangzhou Phone +49 721 6626 0 Phone +1 978 250 8321 Phone +886 (02) 8227 3966 Phone +86 (020) 2831 7358 www.cab.de www.cab.de/us www.cab.de/tw www.cab.de/cn China South Africa France Mexico cab Technologies S.à.r.l. cab (Shanghai) Trading Co., Ltd. cab Technology (Pty) Ltd. cab Technology, Inc. Randburg
Phone +27 11 886 3580 Shanghai Phone +33 388 722501 Phone +52 656 682 4301 Phone +86 (021) 6236 3161 www.cab.de/fr www.cab.de/es www.cab.de/cn www.cab.de/za cab // 820 distribution partners in more than 80 countries **Label & Mailing Systems** 624 High Point Ln, East Peoria, IL 61611-9329 (309) 698-1500 T/F (877) 971-1500 www.walzeq.com email: walz@walzeq.com

